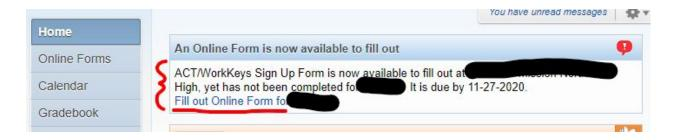
## Tues., Feb. 23rd ACT at SME

## **Skyward Registration Instructions**

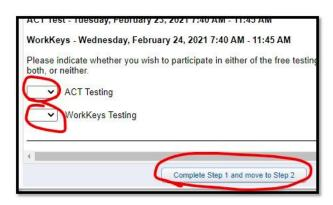
- 1. Students log into their Student Skyward access. (This process **cannot** be done through the Parent Access log-in.)
- 2. Click "Online Forms" (in left menu)
- 3. Find "ACT/WorkKeys Sign Up Form is now available to fill out at Shawnee Mission East High, yet has not been completed for [student]."



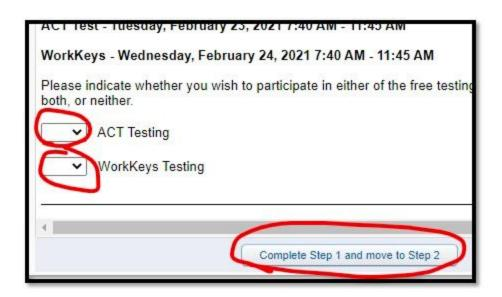
- 4. Click "Fill out Online Form for [student]".
- 5. Click "1. ACT WorkKeys Sign Up Form"



6. Read the information, then **click on the arrows to access the drop down screen for both tests (ACT and WorkKeys)**. (Please read the information in the attachment before making your selection.)



- 7. Students must mark "yes" or "no" for each test. Register "yes" for only ONE of the tests.
  - a. We encourage **all** juniors to take the **free**, **real ACT** on Tues., Feb 23rd. It will be held at SME and juniors will be excused from morning classes that day.
  - b. Any junior who does not wish to take the ACT may register instead for the WorkKeys, but the student must first meet with his/her counselor to discuss this decision.
- 8. After marking "Yes" or "No" on each question, then click "Complete Step 1 and move to Step 2."



- 9. Then click on "Submit" button to finalize selections.
- 10. Students should see a screen that says "ACT/WorkKeys Sign Up Form was successfully completed and submitted to the district for [student] on [date].